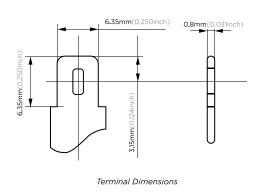


# Rechargeable Sealed Lead Acid Battery

# (6V 36Ah/5hr)

**BC-6360F2** 

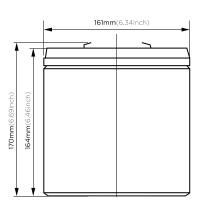


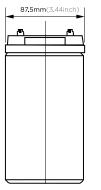


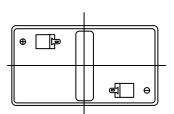
These rechargeable batteries are lead-lead dioxide systems. The dilute sulfuric acid electrolyte is absorbed by separators and thus immobilized. Should the battery be accidentally overcharged producing hydrogen and oxygen, special one-way valves allow the gases to escape thus avoiding excessive pressure build-up. Otherwise, the battery is completely sealed and is, therefore, maintenance-free, leak proof and usable in any position.

## Application

- · Alarm System
- · Cable Television
- · Communication Equipment
- · Control Equipment
- · Security System
- · Medical Equipment
- · UPS
- · Power tools
- · Emergency Power System
- · Toys







Battery Construction									
Component	Positive plate	Negative plate	Container	Cover	Safety valve	Terminal	Separator	Electrolyte	
Raw material	Lead dioxide	Lead	ABS	ABS	Rubber	Copper	Fiberglass	Sulfuric acid	

## **General Features**

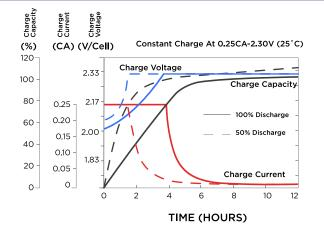
- Absorbent Glass Mat(AGM) technology for efficient gas recombination of up to 99% and freedom from electrolyte maintenance or water adding.
- Not restricted for air transportcomplies with IATA/ICAO Special Provision A67.
- UL-recognized component.
- Can be mounted in any orientation.
- Computer designed lead, calcium tin alloy grid for high power density.
- Long service life, float or cyclic applications.
- Maintenance-free operation.
- Low self discharge.

### Performance Characteristics

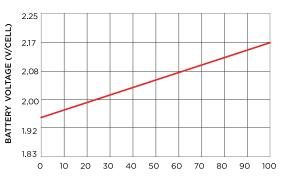
Designed Floating Life	8 Years						
Consolity (25%C)	20HR(2.2A,1.75V)	10HR(4.2A,1.75V)	5HR(7.14A,1.75V)	1HR(27A,1.75V)			
Capacity (25°C)	44AH	42AH	35.7AH	27AH			
Dimensions	Length	Width	Height	Total Height			
Dimensions	161mm(6.34inch) 87.5mm(3.44inch) 164mm		164mm(6.46inch)	170mm(6.69inch)			
Approx. Weight	6.6Kg (14.55lbs)						
Internal Resistance	Full charged at 25°C: 0.006 Ohm						
Self Discharge	3% of capacity declined per month at (25°C)						
Capacity Affected	40°C	25°C	0°C	-15°C			
by Temp. (20HR)	102%	100%	85%	65%			
Charge Voltage	Cycle	e use	Float use				
(25°C)		15mV/°C), ent: 10.5A	6.8-6.9V(-10mV/°C)				



# Charge characteristic

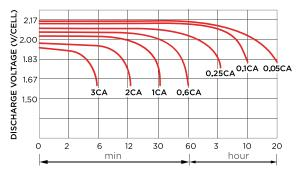


#### Relationship of OCV and state of charge



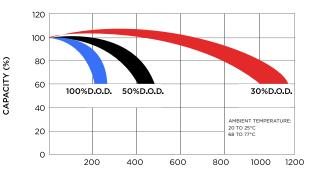
**REMAINED CAPACITY (%)** 

#### Discharge characteristic (25°C)



DISCHARGE TIME

#### **Cycle service life**



NUMBER OF CYCLES

Constant current discharge ratings-amperes at 77°F 25°C										
F.V/Time	5 min	10 min	15 min	30 min	1HR	3HR	5HR	10HR	20HR	
1.60V	147	101	73.5	44.1	27.7	11.5	8.01	4.45	2.21	
1.67V	132	92.0	71.4	42.8	27.7	11.4	7.95	4.39	2.21	
1.70V	126	88.6	68.9	42.0	27.6	11.4	7.95	4.35	2.21	
1.75V	112	81.9	65.1	41.2	27.3	11.3	7.88	4.28	2.20	
1.80V	101	76.0	62.2	39.9	27.0	11.3	7.82	4.20	2.12	
1.85V	76.4	62.6	53.8	36.7	26.7	11.3	7.75	4.06	2.04	

Constant power discharge ratings-watts at 77°F 25°C									
F.V/Time	5 min	10 min	15 min	30 min	1HR	3HR	5HR	10HR	20HR
1.60V	242	167	130	83.2	54.6	22.0	15.3	8.91	4.43
1.67V	230	165	129	81.5	52.8	22.0	15.3	8.77	4.41
1.70V	215	161	127	79.4	51.4	22.0	15.3	8.71	4.41
1.75V	200	150	119	77.3	50.9	21.7	15.2	8.56	4.39
1.80V	179	140	112	75.2	50.1	21.4	14.9	8.41	4.24
1.85V	144	116	97.9	68.9	49.6	21.3	14.7	8.26	4.14